I TECHNICAL SPECIFICATIONS



DOT 160x17 P SUPERFAST

DOT 160x25 P SUPERFAST

PORTABLE · DOT PEEN MARKING

 Portable dot peen marking unit with maximum speed, especially designed to mark pieces in any area and position.



ADVANTAGES

- Maximum marking speed, for all kinds of materials and hardnesses up to 62HRC.
- Maximum reliability, uninterrupted productions and reduced maintenance costs.
- Highly robust and long-lasting, thanks to the high quality of its components.
- Built-in supports to properly secure and have appropriate distance between the marking unit and the piece, thereby guaranteeing mark quality.
- Possibility of purchasing model with window kit to increase the machine's securing to the piece, guaranteeing higher marking quality.

CHARACTERISTICS

- 160 by 17 mm marking area.
- 160 by 25 mm marking area.
- Speed up to 16 characters/second.
- Hardness of materials to mark up to 62HRC.
- 6-bar air pressure.
- Different header types, depending on marking needs: pneumatic (N7SB, N14SB) and electric (S2, S6).
- 5-metre robotics wire.

Other lengths: 10 and 15 metres.

•Marking alphanumeric codes, logotypes, DATAMATRIX™, QR codes, etc.

- Built-in support; tip or window option, depending on the piece to mark.
- Connection with COUTHsmartbox for integration into production lines (see technical file for more information).
- PC edition programme:

COUTHvector, logotype creation.

COUTHedit, marking file creation.

COUTHmonitor, machine status monitoring.

• **COUTHlink.** Library to facilitate connectivity between COUTH smartbox and the production line PLC.

I TECHNICAL SPECIFICATIONS

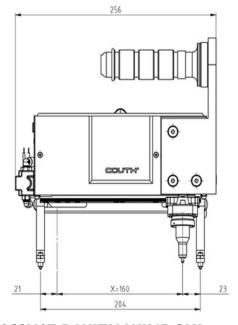


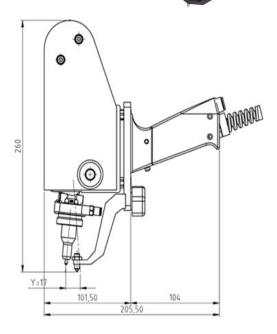
DOT 160x17 P SUPERFAST

PORTABLE · DOT PEEN MARKING

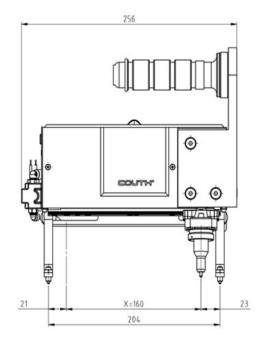
DIMENSIONS

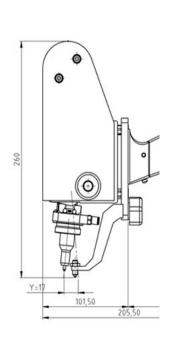
DOT 160X17 P





DOT 160X17 P WITH WINDOW (CODE 21W16FNG1)





I TECHNICAL SPECIFICATIONS

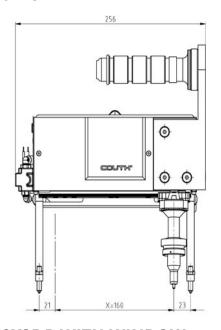


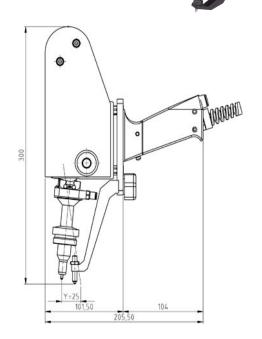
DOT 160x25 P SUPERFAST

PORTABLE · DOT PEEN MARKING

DIMENSIONS

DOT 160X25 P





DOT 160X25 P WITH WINDOW (CODE 21W62FNG1)

