



Thermo Scientific POWERX X-Ray Inspection Systems

- Horizontal and vertical beams
- Dual beam glass in glass detection
- Maximum penetration and speed

industry leading contaminant

detection and product inspection for any type of packaged product

The Thermo Scientific POWERx x-ray systems are designed to offer the highest level of quality assurance possible. They feature state-of-the-art x-ray sources, detectors and image analysis software.



Thermo Scientific POWERX High-Power X-Ray Systems

Stringent food and beverage safety standards are placing escalating demands on producers for greater levels of contaminant detection and inspection capability. In the past, basic metal detectors met the need. Now, the POWERx X-ray systems far surpass the capability and sensitivity of metal detectors.


Thermo Scientific POWERx systems are designed to enable the highest level of quality assurance. They feature state-of-the-art X-ray design and image analysis software that optimizes sensitivity and probability of detection.

A wide range of models for upright and horizontal package orientations are available providing application flexibility from a single vendor with years of X-ray experience.

POWERx systems are rugged, reliable, and hygienic—designed to meet or exceed adverse environmental and cleaning requirements. Modular internal components and software have undergone rigorous testing to insure reliability. The system can be augmented with optional software modules for contaminant simulation, pharmaceutical regulation compliance and mass measurement.

POWERx systems are backed by Thermo Fisher Scientific's global service organization. Comprehensive service capabilities include a standard remote access feature allowing certified Thermo Fisher technicians to connect to your POWERx system and optimize performance at any time.





Advanced Single-Beam Inspection for Upright Packages or Containers

The Thermo Scientific™ POWERx™ S single beam systems offer industry-leading detection capability for metal cans, plastic bottles or other upright packages such as boxes or pouches. In these applications the package can be scanned easily by one X-ray beam enabling complete foreign body detection.

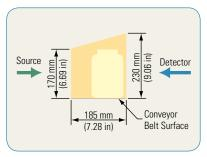
POWERx model S systems view upright containers from one angle, reliably finding contaminants anywhere inside the package

Model S230 Single Horizontal-Beam System

Suitable for inspection of upright containers.

Designed for high performance, yet economical inspection of small cans, boxes and pouches standing upright during production. Utilizes the same feature-rich image analysis software as all POWERx systems. Compact system size and integration with an existing conveyor makes installation fast and easy. Pharmaceutical version available.

X-Ray Power S230: 90 kV and 20 mA S230LP: 90 kV and 10 mA

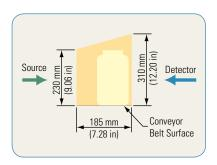


POWERx S230 System Inspection Beam Geometry (side view)

Model S310 Tall Single Horizontal-Beam System

Suitable for inspection of tall, upright containers. The same powerful features as the POWERx S230 system, featuring a larger x-ray beam and detector. Pharmaceutical version available.

X-Ray Power S310: 90 kV and 20 mA S310LP: 90 kV and 10 mA



POWERx S310 System Inspection Beam Geometry (side view)



Dual-Beam Inspection for 100% Detection Probability in Glass Containers

Detecting glass contaminants in glass containers with an X-ray system can be challenging. The Thermo Scientific POWERx D models utilize a patented (U.S. Patent 6005912) approach with two X-ray beams that scan each container from a different angle eliminating blind spots found in other systems. The dual-beam architecture will also reliably detect hard to find glass slivers.

POWERx model D systems view glass containers from two angles finding contaminants in one view which are not visible in the other



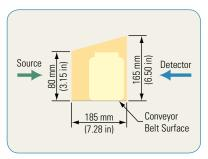


Model D165 Short Dual Horizontal-Beam System

Suitable for inspection of short, upright glass containers. Patented dual-detection system design detects glass in glass bottles and jars. The probability of detection of contaminants in the bottom and side of containers is 100%. With the dual-beam system it's also possible to detect thin, flat glass fragments or slivers. The D165 system utilizes the same feature-rich image analysis software as all POWERx systems. Pharmaceutical version available.

X-Ray Power D165: 2 x 90 kV and 2 x 10 mA





POWERx D165 System Inspection Beam Geometry (side view)

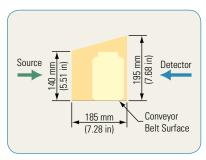


Model D195 Tall Dual Horizontal-Beam System

Suitable for inspection of tall, upright glass containers.

The same powerful features as the POWERx D165 system, only with a larger inspection window and sufficient power for heavy, dense packages. Pharmaceutical version available.

X-Ray Power D195: 2 x 90 kV and 2 x 20 mA D195LP: 2 x 90 kV and 2 x 10 mA



POWERx D195 System Inspection Beam Geometry (side view)

The Power is in the Software

The Thermo Scientific POWERx software was designed with the user in mind. Its color-coded button interface makes it very intuitive and quick to learn. All POWERx models share many of the same system functions as well as a complete set of image processing and analysis tools. Operating and maintaining multiple systems across different production line types in a single factory is a snap.



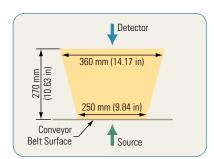


Models C400 and C600 Full-Size Vertical-Beam Conveyor Systems

Suitable for inspection of most typical sized packages.

Available in two aperture sizes with a high power X-ray source for large, dense products Unique roll-out conveyor design for easy cleaning and maintenance. Capable of bulk product inspection in up to eight lanes.

X-Ray Power C600: 90 kV and 10 mA C400: 90 kV and 10 mA



POWERx C400 System Inspection Beam Geometry (side view)



Advanced Capabilities for Pharmaceutical Applications

FDA 21 CFR Part 11 Capability

All Thermo Scientific POWERx models are available with optional software to meet the requirements of 21 CFR 11 regarding security, storage and retrieval of electronic records for tracking and traceability. User access to the system is strictly controlled at multiple levels and meets the requirements for electronic signatures. Lot and Action databases are maintained for audit trail records and events tracking.

IQ/OQ/PQQ Validation Packages

Installation, Operations and Production Qualification documentation and support detailing the POWERx system specifications and test methods to support validation and cGMP compliance.

Consulting Services

Consulting by Thermo Fisher Scientific for guidance as to the safe and effective implementation of X-ray inspection systems for pharmaceutical production applications.

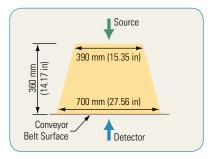


Model C800 Large Vertical-Beam Conveyor System

Suitable for inspection of large packages or cases.

Similar to the POWERx C400/C600 models, only designed with the largest possible aperture.

X-Ray Power C800: 90 kV and 10 mA



POWERx C800 System Inspection Beam Geometry (side view)







Available Options

Software Options

- Virtual Contaminant Simulation:
 Assists in optimizing the probability of detection by simulating contaminant detection in stored images
- Checkweighing Feature (C models only):
 Mass measurement by correlation
 of X-ray density to weight*

*not compliant with the international R51 standard

Hardware Options

- Customized radiation shielding and conveyors (S and D models)
- Product alignment rails (C models)
- Reject devices and bins, audible alarms and beacons
- Metal and glass test spheres
- UL or CSA safety certification
- · Radiation survey meter
- · Spare parts kit

POWERx Model S and Model D X-ray Inspection Systems

Application Specifications								
Inspectable Products	Packaged _I	products including glass jars, bottles, car	ns, brick packs					
Product Width and Height	S230:	185 mm x 230 mm (7.28 in x 11.0 ir		185 mm x 165 mm (7.28 in x 6.49 in)				
(refer to beam diagrams for	S310:	185 mm x 310 mm (7.28 in x 13.0 ir	n) D195:	185 mm x 195 mm (7.28 in x 7.67 in)				
inspection area details)								
Conveyable Product Weight	Determined by external conveyor design							
Detection Sensitivity for Metal	Typical sensitivities range from 1 mm to 2 mm (0.04 in to 0.08 in) diameter metal and 2 mm to 4 mm (0.08 in to 0.16 in)							
(Fe, non-Fe and SS) and Glass	d Glass diameter glass depending on product density, texture and packaging. In some products 0.5 mm (0.02 in) diameter meta and 1.0 mm (0.04 in) glass can be detected.							
Detection Sensitivity for Other	Application	n testing is required; Results typically rai	nge from 2 mm to 5	mm (0.08 in to 0.20 in)				
Contaminants (stone, bone, plastic. et.al.)								
Inspection Speed	≤100 m/minute (≤328 ft/minute)							
Standard Reject Signal Rate	2500 containers per minute (cpm); Faster rates available with external hardware							
Technical Specifications								
X-Ray Beams	S230 & S3	10: Single						
,		195: Dual (positioned at 90 degrees)						
X-Ray Power	S230 & S3		D165:	2 x ≤90 kV and 2 x ≤10 mA				
•	S230LP &	S310LP: ≤90 kV and ≤10 mA	D195:	2 x ≤90 kV and 2 x ≤20 mA				
			D195 LP	2 x ≤90 kV and 2 x ≤10 mA				
Conveyor Height	(measured from the floor to the bottom of the package being inspected)							
		10: 775 to 900 mm (30.4 to 35.4 in)	D165:	916 to 1110 mm (36.0 to 43.7 in)				
		,	D195:	835 to 905 mm (32.9 to 35.6 in)				
Software Algorithms	Colorimetric thresholds, shape analysis, photometric inspection;							
3	Application specific inspection routines possible at additional cost							
Human-Machine Interface	High contrast 15-in color LCD with touch screen							
Available Languages	English, French, Italian, German, Portuguese, Spanish, Polish							
Data Export and Interfaces	File formats: .mdb, .txt, .tif, .jpg, .bmp; USB and network interfaces							
Remote Access	Standard, includes software and hardware (modem or network interface)							
Machine Weight		10: 1100 kg (2425 lb)	D165:	1200 kg (2646 lb)				
		3, 3,	D195:	1400 kg (3086 lb)				
Construction	AISI 304 st	tainless steel, scotch bright finish		, , , , , , , , , , , , , , , , , , ,				
Electrical Requirements		10%, 50/60 Hz, single phase						
(not including optional air conditioners)		10: 28 A; LP option: 18 A	D165:	30 A				
,,		,	D195:	41 A; LP option: 39 A				
Cooling	External w	rater chiller (X-ray tube) and heat exchan	ger (cabinet)	· '				
Environmental Specifications		· · ·	<u> </u>					
Operating Temperature/Humidity	+5°C to +3	35°C (+41°F to +95°F); 20-80% non-conde	ensing					
Water and Dust Protection	IP 65, NEMA 4X							
Air Supply Requirement	6 bar (87 psi), required for X-ray shutters on some models							
Conformance and Certifications	0 bai (07 p	ion, required for X ray undecord on demon	1100010					
	Cartified to	o emission 40 E v.Cv./b avaluding input/o	stant tuanalar FDA (2FD21 nort 1020 40				
Radiation Safety	Certified to emission <0.5 µSv/h excluding input/output tunnels; FDA CFR21 part 1020.40 CFR 21 part 11 compliant; IQ/OQ/PQ validation available							
Pharmaceutical Models	CFN Z I par	t 11 compilant, id/od/Pd validation ava	паріе					
Available Options								
Hardware	Water chiller, shielding, rejecters, radiation safety meter							
Software	Auto Set-Up, Virtual Contaminant Simulation, Pharmaceutical							
Service	Installation, 24/7 technical support, service contracts, extended warranties							

The Advantages of X-Ray Inspection

- Compliance To Requirements: Easily comply with your customer inspection mandates and/or government regulations
- Surpasses Metal Detector Capability: Detect more than just metal—find other dense foreign objects such as glass, stone, and some plastics
- Surpasses Metal Detector Sensitivity: Improve your detection sensitivity in applications where metallic packaging impacts the performance of metal detectors
- Verification: Verify assembly of your product (e.g., presence/absence, counting, breakage, placement) guaranteeing the highest quality level and a superior brand
- Conformance: Mass measurement software (optional) to maintain ideal product weight
- Traceability: Create and save detailed records for traceability and process improvement including information-rich images of rejected product

POWERx Model C X-ray Inspection Systems

Application Specifications							
Inspectable Products	Packaged products including bag-in-box, metallized pouches, tray and carton products, vacuum packed products; Bulk flow products						
Product Width and Height	C300: C400:	130 mm x 275 mm (10.8 in x 5.11 in) 270 mm x 360 mm (14.2 in x 10.63 in)	C600: C800:	255 mm x 555 mm (21.8 in x 10.03 in) 360 mm x 700 mm (27.6 in x 14.17 in)			
	(refer to beam diagrams for inspection area inspection area details)						
Conveyable Product Weight	≤100 kg (≤220 lb)						
Detection Sensitivity for Metal	Typical sensitivities range from 1 mm to 2 mm (0.04 in to 0.08 in) diameter metal and 2 mm to 4 mm (0.08 in to 0.16 in						
(Fe, non-Fe and SS) and Glass	diameter glass depending on product density, texture and packaging. In some products 0.5 mm (0.02 in) diameter meta and 1.0 mm (0.04 in) glass can be detected.						
Detection Sensitivity for Other	Application testing is required; Results typically range from 2 mm to 5 mm (0.08 in to 0.20 in)						
Contaminants (stone, bone, plastic. et.al.)							
Inspection Speed	≤100 m/minute (≤28 ft/minute)						
Inspection and Reject Lanes	Up to 8						
Technical Specifications							
Maximum X-Ray Power	C400:	90 kV, 10 mA	C600:	90 kV, 10 mA			
			C800:	90 kV, 10 mA			
Conveyor Height	C400:	850 mm to 1050 mm (33.5 in to 39.8 in)	C600:	850 mm to 1050 mm (33.5 in to 39.8 in)			
			C800:	850 mm to 1050 mm (33.5 in to 39.8 in)			
Conveyor Belt Width	C400:	405 mm (16.0 in)	C600:	585 mm (23.0 in)			
			C800:	850 mm (33.46 in)			
Conveyor Length	C400:	2530 mm (99.6 in); includes reject system	C600:	2530 mm (99.6 in); includes reject system			
		, ,	C800:	2750 mm (108.3 in)			
Software Algorithms	Colorimetric thresholds, shape analysis, photometric inspection;						
	Application specific inspection routines possible at additional cost						
Human-Machine Interface	High contrast 15-in color LCD with touch screen						
Available Languages	English, French, Italian, German, Portuguese, Spanish						
Data Import and Export	File formats: .mdb, .txt, .tif, .jpg, .bmp; USB and network interfaces						
Remote Access	Standard, includes software and hardware (modem or network interface)						
Machine Weight	C300: 600 kg (1323 lb) C600: 850 kg (1874 lb)						
3	C400: 800 kg (1764 lb) C800: 1100 kg (2425 lb)						
Construction	AISI 304 sta	ainless steel, bead blast finish					
Electrical Requirements	230 VAC ±1	0%, 50/60 Hz, single phase	C300: 13	A			
	C400/C600/C800: 18 A						
Cooling	External water chiller (X-ray tube) and heat exchanger (cabinet)						
Environmental Specifications		, , ,	,				
Operating Temperature/Humidity	+5°C to +35	5°C (+41°F to +95°F); 0-80% non-condensing					
Water and Dust Protection Level	IP 65, NEMA 4X						
Air Supply		si) for rejecter only					
Conformance and Certifications	(p-	.,					
Radiation Safety	Certified to emission <0.5 µSv/h excluding input/output tunnels; FDA CFR21 part 1020.40						
Pharmaceutical Models	CFR 21 part 11 compliant; IQ/OQ/PQ validation available.						
Available Options	pare	,,,,					
Hardware	Water chille	er, shielding, rejecters, radiation safety meter					
Software	Mass Measurement, Auto Set-Up, Virtual Contaminant Simulation, Pharmaceutical						
Service	Installation, 24/7 technical support, service contracts, extended warranties						
	motanation	, 2 i, i totililiour support, sorvice contracts, tale	naca wana	100			

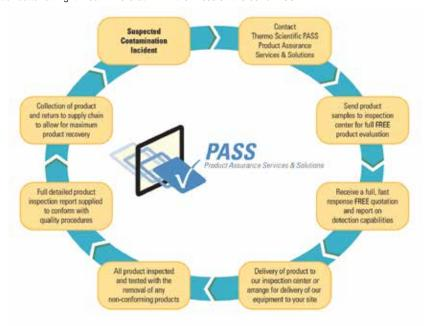
Thermo Scientific POWERx High-Power X-Ray Inspection Systems

Services and Benefits

Thermo Scientific PASS

The quality of your company's products and brand names are vital in today's market place. Any contamination or non-conformity incident can have a serious effect upon your consumer in the short term and your company in the long term.

Through the Thermo Scientific Product Assurance Services & Solutions (PASS) program, we can thoroughly test every suspected product for contaminants so that you can continue producing products that your consumers rely on! We will provide you with a fast response and quality assured method by using the most advanced, non-destructive inspection techniques for maximum product recovery. Little things like contaminants can add up to be a big problem. Let us test and recover your products so you can sleep a littler better at night! Learn more at www.thermoscientific.com/PASS



Other Service Options

- Service Agreements
- Breakdown Visits
- On-Site Maintenance
- · Depot Repair
- Training
- Calibration
- Certification
- · Parts & Consumables
- Technical Support

All of our engineers are factory trained, and our manufacturing sites are ISO9001 registered and compliant. **Learn more at www.thermoscientific.com/piservice**

A Comprehensive Product Offering for Product Inspection

- Checkweighers, metal detectors and X-ray inspection, visit www.thermoscientific.com/productinspection
- Thermo Scientific **e** scan In-Line Food Analyzer, visit www.thermoscientific.com/escan

Financial Services

Thermo Fisher is able to offer attractive leasing terms on its products. Leasing can be a good way to expand or upgrade your production line without straining your cash flow. Any Thermo Scientific product can be quoted as a purchase or lease.

thermoscientific.com/powerx

© 2013 Thermo Fisher Scientific Inc. All rights reserved. All trademarks are the property of Thermo Fisher Scientific Inc. and its subsidiaries. Specifications, terms and pricing are subject to change. Not all products are available in all countries. Please consult your local sales representative for details.

US and Canada 800 227 8891 Asia/Australia 800 445 3503 Mexico +52 55 5639 2184 Argentina +54 11 4334 3827 Chile +56 22 2378 5080 India +91 22 4157 8800 Italy +39 0 5217 8861 France +33 (0) 16 092 4800 Germany +49 (0) 20 882 4930 Spain +34 (0) 91 484 5965 UK +44 (0) 17 8882 0300 Netherlands +31 (0) 76 579 5555 South Africa +27 11 776 0000 China 800 810 5118



Email: sales.packaging.us@thermofisher.com

Part of Thermo Fisher Scientific